Pandi Karthik<sup>1\*</sup>, Ayuthavel Kalaimani<sup>2</sup>, Rathinalingam Nagarajan<sup>3</sup>

<sup>1, 2, 3</sup> Dept. of Zoology & Wildlife Biology, A.V.C College (Autonomous), Mannampandal- 609305, Tamil Nadu, India. <sup>1</sup>Salim Ali Centre for Ornithology & Natural History, Anaikatty, Coimbatore – 641108, Tamil Nadu, India

(Accepted: July 05, 2018)

### ABSTRACT

The report contributes to the community structure of the amphibians and reptiles and provides preliminary information on species diversity and their microhabitat association in Gingee hills. Gingee hills are located in Southern Eastern Ghats of Tamil Nadu and lying between 12°14′ N, 79°23′E. The forest habitats are composed of mixed dry deciduous forest and thorn scrub forest. A detailed herpetofauna survey was conducted from December 2015 to March 2016. Data collection were carried out by using Time Constrained Visual Encounter Survey method. Of 120 man hours harbors 56 species of herpetofauna, besides 15 species of amphibians belonging to 10 genera and 41 species of reptiles belonging to 30 genera were recorded, of which 21 species were ophidians (55%) and 20 species of lizards (45%). The microclimatic analysis of amphibian the temperature varied with 29.4°C  $\pm$  3.57°C and 30.8°C  $\pm$  2.73°C for reptiles. The amphibian humidity varied with 66.1 $\pm$ 14.01% and 61.1  $\pm$  10.21% for reptiles. The niche overlap index shows that many amphibian and reptiles overlapping between each other with maximum value of 0.98. This report indicated that the area is notably large in size of the richness of amphibians and reptiles.

Key words: Amphibians, Reptiles, Diversity, Temperature, Humidity, Niche Overlap

### **INTROIDUCTION**

The Herpetofauna is comprised of five orders (Serpents, Sauria, Crocodylia, Testudines and Amphibia). The reptiles and amphibians are poikilothermic and most of the forms are aquatic, terrestrial, arboreal and saxicolous. India has rich Herpetofaunal diversity having a total of ~518 species of reptile's (Aengals et al., 2011, Venugopal, 2012) and ~384 species of amphibians (Subramanian et al., 2013 and Dinesh et al., 2013a, 2015b). But due to rapid urbanization and anthropogenic pressure, invasive species, agriculture intensification and habitat loss are significant reasons to decline reptiles and amphibians population (Carpio et al., 2015). According to "IUCN Red List", 57% of the amphibians are globally 'threatened' due to lack of a primary database of the species (Rout et al., 2015). Even more tentative are attempts are carried out to estimate the herpetofauna species richness of particular eco-regions. Herpetofaunal research in the south and Southeast Asia has not received much the degree of attention in terms of ecological aspects rather than the other taxa, and much of the research has been in the state of infancy. Intensive field surveys have rarely been carried out and have been published even more rarely. Patterns of species richness on local, regional and global scales have been of great interest to biologists. Information on Herpetofaunal diversity and other ecological aspects are very scanty in Gingee hills than other parts of Eastern Ghats. In other hand developing other tools especially in advance

science application, the ecologists and biologist unable to study entire communities, but instead interest is often focused on some convenient and tractable subset (on taxonomic/phylogeny) of a particular community or selective taxa's (Pianka, 1973). Nonetheless, these hills continue to receive less attention for conservation compared to the relatively better-known Western Ghats (Srinivasulu and Das, 2008). The Eastern Ghats hosts some of the very rare herpetofauna such as Calodactylodes aureus and Duttaphrynus hololius (Kalaimani et al., 2012; Srinivasuluet al., 2013). In Eastern Ghats few taxonomic studies were carried out on the eco morphometric of Duttaphrynus hololius (Chandramouli et al., 2011) and (Ganesh et al., 2013) new record of Colubar bholanathi (Smart et al., 2014) and recently Chrysopela taprobanica was discovered from the Eastern Ghats which is a new record & reveal to India (Guptha et al., 2015). However, no attempt was made to carry out in Eastern Ghats for assessing diversity and other ecological aspects of Herpetofauna. Most of the studies are only exist in the form of new records to the area or in the form of regional checklists. In Gingee, most of the species are well adapted to live in rock boulders such as crevices and caves. Our investigation documented some rock cave species Cnemaspis otai, Calodactylodes aureas, and Hemidactylus graniticolos these species are very cryptic and found in rocky habitats. Our study bringing new insight of herpetofauna in detail and their conservation importance of Gingee hills.

<sup>\*</sup>Corresponding Author's E-mail: karthikwildlifebiology@gmail.com

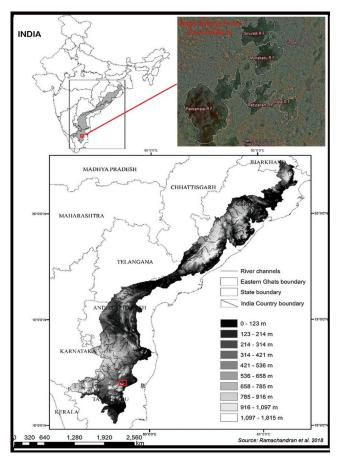


Figure 1. Gingee Hills, Eastern Ghats of Southern India

## **MATERIALS AND METHODS**

#### Study area

The herpetofauna survey was conducted between December 2015 to March 2016 in Gingee hills (12°14' N, 79°23'E), Eastern Ghats of Tamil Nadu (Fig. 1). The Eastern Ghats running parallel to east coastline (Bay of Peninsular India) with 1400km stretching from mahendragiri hills of Orissa to shevaroy hills of Tamil Nadu (Mohapatra, 2010 and; Ganesh & Arumugam, 2016). The area consists of low elevation hills having an average elevation of 600m asl, and having a total area of 7043.74ha. Besides, the Gingee hills cover five Reserve Forests namely Muttakadu Reserve Forest (1298.77 ha), Siruvadi Reserve Forest (1441.05 ha), Padipallam Reserve Forest (1457.27 ha), Pakkamalai Reserve Forest (2237.90 ha) and Karai Reserve Forest (608.35 ha). The dominant vegetation is a thorny scrub jungle and tropical dry deciduous forests (Kalaimani, 2011). The habitats of Gingee forest is comprised of thorny shrub jungle, tropical dry deciduous, tropical dry evergreen and the rocky mountains. The area experiences maximum temperature from 30° to 36°C and during winter season 24°C and mean annual rainfall of 700mm (Arulappan et al., 2015).

## Estimating species richness of amphibians and reptiles and their microhabitat assessment

The difficulty in collecting data on herpetofaunal communities is well documented, due to the mobility of species, their low density and ability to camouflage and seeking refuge due to human presence or changes in climatic conditions. Therefore, the observer needs to be flexible in the sampling and the surveys were made depends upon the accessibility to different parts of the study area (Neal, 2007). The present study involved an intensive search of herpetofauna on the floor, leaf litter, crevices, rock boulders and on the vegetation which was visually encountered. The random surveys were done by using time constrained visual encounter survey (VES) method (Heyer et al., 1994), which is one of the most commonly used methods for estimating species richness and abundance of herpetofauna. Random walk along the forest trail, animal path, rocky mountains, water paths, grassy patch and forest adjoining areas such as Paddy field and household were undertaken on daily basis to document the herpetofauna. The sampling was made as time constraint during daytime (3 h) and nighttime (3 h) and occasionally afternoon sampling was performed depend upon to the accessibility of the area. Each area was sampling only once for the entire study period and also aim of our study to investigate the species presence / absence status. Whenever an animal has encountered the variables such as species name, a number of sightings, activity of the animal at the time of the sighting, GPS Coordinates and Elevation were noted to assess species richness and abundance of herpetofauna. Microhabitat descriptions in the field notes included specific details such as physical characteristics (rocks, ledges, temporary/ perennial stream banks on the ground etc.,) and associated with vegetation (Ward 2012). Microhabitat of the amphibians and reptiles were assessed at the time of sighting and following variables such as name of the species, number of sightings, type of microhabitat (bare ground, building, grass, leaf litter, shrubs, pool, rock and tree location of the animal, temperature, humidity and elevation of the location of the animal sighted were collected during sampling hours. For identification of reptiles and amphibians (Smith, 1935a &1943b; Das, 2002; Daniel, 2002; Whitaker & Captain, 2004; Gururaja, 2011; Deuti, 2014). All data entry, charts & tabulation were performed by using MS Office 2016 package. Estimating species diversity and richness one of the crucial role of in ecological studies. We have used Estimates S8 (Colwell, 2006) & Past 3.0 (Hammer, 2017), which is commonly used for calculating the diversity index. For diversity calculation we have used Shannon Wiener diversity index (H') which is proposed by Shannon & Weaver (1949) following H' =  $-\Sigma$  (pi) [ln(pi)] i =1 where, H' denotes the Shannon wiener index species diversity; n =number species in each communities; pi = proportion of total abundance represented by ith species. Nath et al. (2012) and Pielou, (1966), the evenness (e) refers to the degree of relative dominance of each species in that area. It was calculated according to as Equitability (e) =  $H'/ \ln S$ ; where H = Shannon Wiener's index and S = Number of species. For Microclimatic analysis (influence of temperature & humidity), we have used Minitab (Mini. Inc., 2010).

#### Niche overlap prediction

We also raised question how reptiles and amphibians effectively sharing their habitats does it overlapping between the individuals. For instance and accurate we took took niche overlap index which is proposed by Pianka (1973) (i.e. microhabitat choice) and followed Nath et al., 2012.

$$Ojk = \frac{\sum pij \, pik}{\sqrt{\sum pij^2 \, \sum pik^2}}$$

Where, Ojk is the overlapping index between species j and k, and pi is the proportion of a single food item i in the diet of species j and k. Pianka index varies between 0 (total separation) and 1 (total overlap) (Pianka, 1973). Pianka's index (O) varies between 0 (total separation) and 1 (total overlap). When the value close to '1' it will consider as the species sharing their niche with closest one, whereas '0' denotes they never share their niche also called total separation. The present study we took at 8 common species of reptiles and amphibians and their niche sharing and utilization (Table 2 & 3).

Table 1.	The	diversity	of her	petofauna	in	Gingee	Hills

Sampling area	No. of sightings	Rich- ness	Shan- non H'	Even- ness
Karai	300	13.6	1.391	0.432
Muttakadu	982	10.0	1.688	0.449
Paadipallam	486	10.7	1.679	0.446
Pakkamalai	919	7.7	1.481	0.394
Siruvaadi	537	8.0	1.482	0.394

## RESULTS

#### Estimating species richness and abundance

The herpetofauna species are investigated from December 2015 to March 2016. However total 120 hours sampling and two-man efforts harbor 56 species of herpetofauna belonging to 15 families and 40 genera of reptiles and amphibians (Appendix I). Total 15 species of amphibians which belonging to four families Bufonidae (1 sp.), Dicroglossidae (7 sp.), Microhylidae (6 sp.) and Rhacophoridae (1 sp.) species. On the other hand, 41 species of reptiles belonging to 11 families were Geckonidae (9 sp.), Scinicidae, (5 sp.), Lacertidae, (1 sp.), Agamidae (4 sp.), Varanidae, (1 sp.), Typhlophidae, (1 sp.), Colubridae, (12 sp.), Pythonidae, (1 sp.), Boidae, (2 sp.), Elaphidae, (2 sp.) and Viperidae, (3 sp.) In term of abundance, a total of 1868 individuals of amphibian species and 1378 individuals of reptile's species were sighted during visual encounter survey method. The 56 species of herpetofauna belonged to five families. Most of the individuals recorded belonged to family Agamidae (n=874) and followed by Geckonidae (n=319), Scinicidae (n=98), Serpents (n=80) and Varanidae (n=7) (Appendix 1). Table 1 showing the number of the area covered during our sampling hours and their species richness & diversity index. The area Muttakadu showing the higher number in diversity H'1.68 and the least in Karai H'1.39.The species-area curve indicated that Muttkadu and Siruvadi had a comparatively higher number of rare species than other three areas (Karai, Paadipallam and Pakkamalai, Fig. 2). Since our sampling not good enough for testing rigorous statistics due to sampling unequal and restriction. Therefore the curve is not

stabilized as compared with expected numbers (jackknife). But we have achieved the sampling its more close to the expected values (Jackknife). Fig. 2.1 representing the comparison between the actual sampling (Sobs) with the expected sampling (Jackknife).

#### Microhabitat utilized by amphibians and reptile species

Total 3246 sightings of herpetofauna associated with eight microhabitats (Fig. 3). During visual encounter method the most of the individual were encountered in grass habitat (n=946) followed by pool (n=872), rock boulders (n=752), plant (n=260), leaf litter (n=168), building (n=112), roadside (n=69), bare ground (n=35), tree (n=26), shrubs (n=4) and dead trees (n=2). The microhabitat grass and pool were mostly occupied by amphibian species it because in order to regulate their body temperature according to the ambient. Whereas the reptiles have sighted high number in respective microhabitats viz roadside (verge), rock, a substrate without elements, tree all these shows the species maintain a certain degree of body temperature and humidity from the ambient, since they both are poikilothermic. In terms of ophidians, most of the snake species are observed during road crush survey. None of the amphibian was recorded in only one microhabitat (Appendix II).

#### Effects of microclimatic on Herpetofauna

Histogram showing the association with microhabitat temperature and herpetofauna in different areas of Gingee Hills, Eastern Ghats are shown in figure (4). The temperature of the herpetofauna ranged from 23°C to 43° C. The amphibians temperature varied with 29.4  $^{\circ}C \pm$ 3.57 °C (n = 320) and 30.8 °C  $\pm$  2.73 °C (n=611) for reptiles. The relationship between numbers of amphibians and microhabitat temperatures showing a quadratic relationship with a coefficient of determination of 12.55% whereas the reptiles showed a cubic trend with a coefficient of determination of 0.41%. These lines indicated that the amphibians decreased with reference to temperature and would reach an asymptote. On the other hand, in reptiles after reaching an asymptote the increasing temperature decreased the number of reptiles. Histogram showing the association with microhabitat humidity and herpetofauna in different areas of Gingee Hills, Eastern Ghats are shown in figure (4.1). The humidity of the herpetofauna ranged from 40 to 100%. The amphibians humidity varied with 66.1  $\pm$  14.01% (n = 320) and 61.1  $\pm$ 10.21% (n = 611) for reptiles. The relationship between numbers of amphibians and microhabitat humidity showing a linear negative relationship with a coefficient of determination of 14.96% whereas the reptiles showed a quadratic trend with a coefficient of determination of 19.02%. These lines indicating that the number of amphibians increased with reference to increasing in humidity. On the other hand, the number of reptiles decreased with reference to increase in humidity and then increased the number of reptiles.

#### Niche overlap between reptiles and amphibians

The most consistently significant correlate with reptiles and amphibians decline risk is geographic range size

Karthik et al

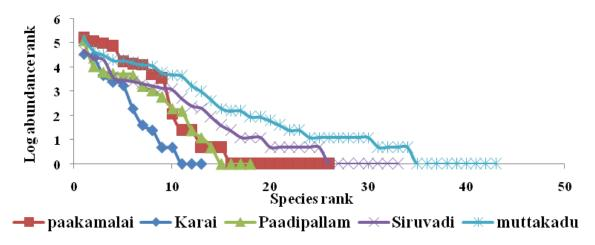


Figure 2. Species-area curve for herpetofauna in different areas of Gingee Hills

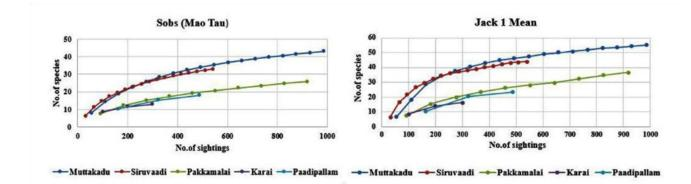


Figure 2.1. The diversity index of herpetofauna

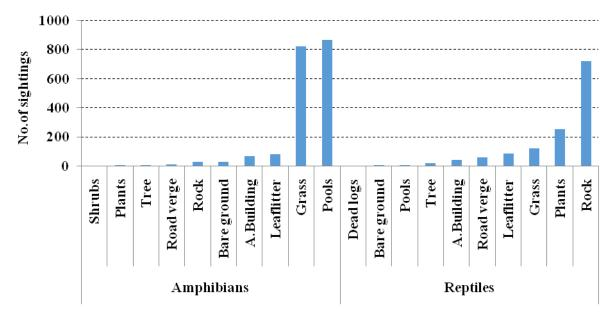


Figure 3. Micro-habitats association of Herpetofauna

and resource availability. The range-restricted species are more likely to decline and become threatened. A species occupy an area based on three requirements: (i) the environmental suitability;(ii) the species must be able to disperse and (iii) the successfully compete with other species and survive predation (Botts et al., 2012). Those are important factors to understanding the niche concept. We found the most of the individuals sharing their habitat with sister species and others (Table 2 & 3). Which shows the species sympatry but they never compete each other's. The amphibian has a higher number of overlap than the reptile species (i.e) Euphlyctis hexadactylus overlap with Euphlyctis cf. cyanophlyctis in 0.9 and following species Microhyla ornatai with Fejervarya cf. limnocharis (0.9) and Duttaphrynus melanostictus (0.9). The Hoplobatrachust igerinus with Euphlyctis cf. cyanophlyctis (0.9) and Euphlyctis hexadactylus (0.9). The species Microhylarubra with Fejervarya cf. limnocharis (0.9); Euphlyctis cf. cyanophlyctis (0.9); Duttaphrynusmelanostictus (0.9) and Microhylaornate (0.9). The species Sphaerotheca breviceps with Fejervarya cf. limnocharis (0.9); Duttaphrynus melanostictus (0.9). Microhylaornate (0.9) and Microhylarubra (0.9) (Table 2). Whereas the reptile niche overlaps the species Calotes cf. versicolor with Psammophilus cf. dorsalis (0.8) and following species Calodactylodes aureas with Psammophilus cf. dorsalis (0.9); Ophisops leschenaultia with Psammophilus cf. dorsalis and Calodactylodes aureas (0.8). The species Atretium schistosum with Amphiesma stolatum (0.8) (Table 3).

## **DISCUSSION**

The herpetofauna species were investigated from December 2015 to March 2016 in five areas viz., Karai, Muttakadu, Paddipallam, Pakkamalai and Siruvadi of Gingee hills, Eastern Ghats, Southern India. Totally 56 herpetofauna species were recorded during study period belonging to 15 families and 40 genera of both reptiles and amphibians. The microclimatic analysis shows there is not much influence of temperature and humidity with reference to reptile and amphibians diversity. It's because we had lack of seasonal sampling and large sampling too. But though we highlighting the association of reptile and amphibians according to the number of amphibians increased with reference to increasing humidity, whereas in reptiles the number of individual decreased with reference to increasing the humidity. The account of temperature when the number of amphibians decreased with reference to increasing temperature, whereas the number of reptiles decreased when the temperature reaches asymptote level. The niche overlap among the amphibians and reptiles, the amphibians has a high number of overlaps (i.e) the species such as Euphlyctis hexadactylus, Euphlyctis cf. cyanophlyctis, Hoplobatrachus tigerinus and Fejervarya cf. limnocharis always found in the water bodies and following grassy species Microhyla ornateand Microhyla rubra. The Duttaphrynus melanostictus and Sphaerotheca breviceps found almost all microhabitats. For reptile the rock associated species Calodactylodes aureas and Psammophilus cf. dorsalis highly overlapping due to the same niche (rock) specialization. Following the leaf litter associated

species Ophisops leschenaultia and Eutropis carinatus. The Calotes versicolor and the Sitana ponticeriana found almost all habitats (especially in lower elevation). During our study, we record Eutropis beddomei which is first sighting in Gingee hills and also after long gap (after Whitekar & Captain, 2004), we had sighted *Trimeresurus* gramineus from this study. Among the amphibians, 9 species (Duttaphrynus melanostictus, Euphlyctis cyanophlyctis, Euphlyctis hexadactylus, Fejervarya cf. limnocharis, Hoplobatrachust igerinus, Sphaerotheca breviceps, Sphaerotheca rolandae, Microhyla ornate and Microhyla rubra) were found commonly during the whole study period and 5 species (Hoplobatrachus crassus, Uperodon taprobanica, Uperodon variegate, Uperodon systoma and Polypedates cf.maculatus) were found occasionally and almost similar observations were made by Srinivasulu & Das 2008. Among the reptiles, 8 species (Calodactylodes aureas, Hemidactylus frenatus, Hemidactvlus trietrus, Eutropis carinata, **Ophisops** leschenaultii, Calotes cf. versicolor, Psammophilus cf. dorsalis, and Sitana ponticeriana) found commonly during the whole study period, 8 species (Cnemaspis otai, Hemidactylus graniticolos, Hemidactylus leschenaultii, Hemidactylus cf. brooki, Eutropis macularia, Lygosoma punctatus, Calotes calotes, and Varanus bengalensis) found occasionally and 6 species (Indotyphlops cf. braminus, Ahaetulla cf. nasuta, Amphiesma stolatum, Atretium schistosum, Coelognathus h. helena, Dendrelaphis tristis, Dryocalamus nympha, Macropisthodon plumbicolor, Oligodon arnensis, Oligodon taeniolatus, Ptyas mucosa, Xenochrophis piscator, Lycodon aulicus, Python m. molurus, Eryx johnii, Eryx conicus, Bungarus caeruleus, Naja naja, Trimeresurus gramineus, Daboia russelii and Echis carinata) found very uncommon. Most of these uncommon species are snakes and can only sight during night hours as they were nocturnal habitat an earlier, a report by Srinivasulu & Das (2008) also indicated almost the similar pattern which was recorded in this research.

# Conservation importance of "Eastern Ghats" and "Gingee Hills"

The Eastern Ghats though being unique and is less studied compared to the Western Ghats (Srinivasulu & Das, 2008). The research reports on the herpetofauna were mostly on the taxonomy, checklist in different parts of Eastern Ghats. But this study was attempted the virgin areas of Eastern Ghats i.e. Gingee hills which were not explored earlier. The list indicated that the research on the herpetofauna was scanty and sporadic in Eastern Ghats in general and the Gingee Hills in particular. But the current study fulfilled the lacuna. Subsequently many surveys, reconnaissance explorations and studies were undertaken (Murthy, 1968a &1980b ; Mahony, 2009 ; Rao & Rao, 1998); Mohabatra et al., 2010; Chettri & Bhupathy, 2010; Rao et al., 2005a & 2010b; Srinivasulu et al., 2005a & 2006b; Gupta, 2012a & 2012b & 2015c; Javed et al., 2010; Murthy, 2008; Srinivasulu & Das, 2008; Srinivasulu et al., 2009; Seetharamaraju et al., 2009; Upadhye, 2010; Javed et al., 2011; Seetharamaraju et al., 2011; Jena et al., 2013; Reddy et al., 2013; Seetharamaraju & Srinivasulu, 2013 ; Srinivasalu et al., 2013; Ganesh et al., 2013 and Ganesh

Karthik et al

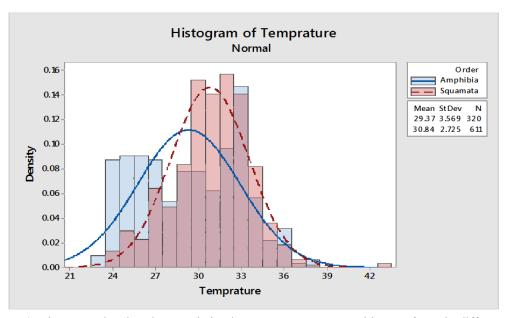


Figure 4. Histogram showing the association between temperature and herpetofauna in different areas of Gingee Hills, Eastern Ghats

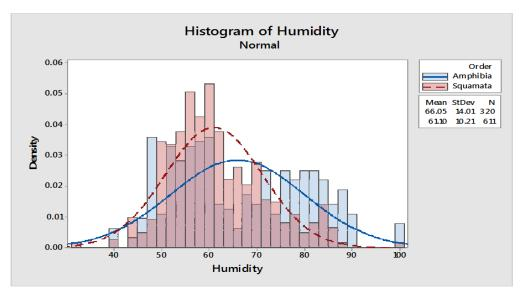


Figure 4.1. Histogram showing the association with humidity and herpetofauna in different areas of Gingee Hills, Eastern Ghats

& Arumugam, 2015a, 2016b which documented the herpetofaunal species in the Eastern Ghats. New regional records of Duttaphrynus hololius by Bharkavi et al. (2013) and Duttaphrynus hololius ecological component see by Chandramouli et al. (2011). Hemidactylus treultrii by Srinivasulu et al. (2014), Eutropis innota by Rao et al. 2010) and Oligodon teaniolota by Seetharamaraju et al. (2011) in the Eastern Ghats of Andhra Pradesh. In addition, Colubar bholanathi was recorded by Smart et al.(2014) in Gingee Hills of Eastern Ghats. All information shows how the Eastern Ghats being unique and having such mass diversity of flora and faunal species, these hills shelter for many cryptic species as reported by earlier authors. However, due to developmental pressure, anthropogenic activity and other agriculture intensification the Eastern Ghats habitats are questioned. The Eastern Ghats needs to protect by taking effective conservation measures and long-term monitoring of flora and faunal species. According to the local information in Gingee hills and their vicinity, the abundance of herpetofauna is in decreasing trend due to loss of habitat, poaching, killing and consuming by local people. Especially, Varanus bengalensis, Eryx johnii, Eryx conicus and Geochelon eelegans were being killed by local people for meat and illegal smuggling and the same kinds of threats were reported by Walmiki et al. (2012) and also information obtained from the forest department of Gingee. Similarly, Python molurus molurus was poached for leather. Naja naja is highly poisonous and hence the people kill this species whenever they encounter them. In Gingee Forest, NH 66 (Tindivanam Road) lying or closer between the two reserve forests (Muttakaadu R.F and Siruvaadi R.F) and in this highway lots of vehicles passing with high speed. A 30% of Herpetofauna species has been killed by vehicular traffic. Hence, the speed control in the higher animal dense areas the speed limit should be

Fejervarya cf. linnocharis $0.1803$ $0.3119$ $0.19028$ $0.2177$ $0.98084$ $0.92916$ $Fejervarya cf.$ linnocharis $0.1803$ $0.3119$ $0.91028$ $0.9955$ $0.98422$ $0.00226$ $Euphyceis cf.$ cyanophycis $0.13402$ $0.13402$ $0.99956$ $0.98422$ $0.00226$ $Euphyceis cf.$ cyanophycis $0.13402$ $0.13402$ $0.0239$ $0.99566$ $0.97432$ $Dutaphynus melanosticus       0.13680 0.2239 0.99166 0.97131 0.97492 Dutaphycis hexadacylus       0.00461 0.22494 0.00467 0.00467 0.00467 Microhyla ornau       0.00461 0.00467 0.00467 0.00467 0.00467 0.00467 Microhyla ornau       0.00461 0.00461 0.00461 0.00461 0.00461 0.00461 $		Fejer varya cf. lim- noch aris	Euphlyctis cf. cy- anophlycti s	Dutta- phrynus melanos- tictus	Euphlyc- tis hex- adactylus	Microhy- la ornata	Hoploba- trachus tigerinus	Microhy- la rubra	Sphaero- theca breviceps
nophycis $0.13402$ $0.9995$ $0.9955$ $0.9422$ anosticuts $0.13402$ $0.9995$ $0.9422$ $0.97131$ anosticuts $0.13680$ $0.92494$ $0.97131$ $0.97131$ anosticuts $0.13680$ $0.92494$ $0.97131$ $0.97131$ anosticuts $0.13680$ $0.92494$ $0.97131$ $0.97167$ anosticuts $0.00467$ $0.00467$ $0.10066$ $0.10066$ anosticuts $0.00467$ $0.03224$ $0.98127$ $0.12763$ gerinus $0.03224$ $0.03224$ $0.01276$ $0.12763$	Fejervarya cf. limnocharis		0.18803	0.93119	0.19028	0.98258	0.21727	0.98084	0.92916
anostictus     0.06151     0.97131       anostictus     0.13680     0.2494     0.0131       acylus     0.00467     0.9966     0.10066       acylus     0.00467     0.03224     0.98127       acynus     acylus     acylus     acylus	Euphlyctis cf. cyanophlyctis			0.13402	66666.0	0.02239	0.99955	0.98422	0.00226
ccylus     0.09467     0.10066       ccylus     0.00467     0.03224     0.98127       cserinus     0.03224     0.98127     0.12763	Duttaphrynus melanostictus				0.13680	0.92494	0.06151	0.97131	0.97492
0.03224 <b>0.98127</b> <i>0.12763</i> <i>0.12763</i>	Euphlyctis hexadactylus					0.00467	99660	0.10066	0.00454
0.12763	Microhyla ornata						0.03224	0.98127	0.94793
	Hoplobatrachus tigerinus							0.12763	0.03049
	Microhyla rubra								0.98280

Table 2. Niche overlap between amphibian species

Herpetofauna of Gingee Hills

	Psammophilus cf. dorsalis	Calotes cf. versicolor	Calodac- tylodes aureas	Sitana ponticeria- na	Ophisops leschenaul ti	Eutropis carinata	Amphies- ma stola- tum	Atretium schistosum
Psammophilus cf. dor- salis		0.08304	0.99775	0.14469	0.90588	0.49241	0.00369	0
Calotes cf. versicolor			0.71267	0.18291	0.07733	0.23937	0.01763	0
Calodactylodes aureas				0.13307	0.89549	0.47570	0	0
Sitana ponticeriana					0.29529	0.72653	0.19606	0.01315
Ophisops leschenaulti						0.76262	0.09654	0.00491
Eutropis carinata							0.205144	0.042318
Amphiesma stolatum								0.86941
Atretium schistosum								

9

Table 2.1. Niche overlap between reptile species

Karthik et al

enforced. During our survey we got frequently road kills highly in serpents (Fig. 5). Most of the macaque and langurs got injured highly (losing hands & tails, jaw dislocation & disease symptoms) it's because the highway crossing and people threw food garbage on the roadside. So the recent decade these animals use to stay on either side of the roads because of the garbage. So not only snakes even other large taxa like such as Golden jackal, Macaque, Langur, Rudy mongoose & Wild boar also hit by the vehicle trafficking (Personal observation). The anthropogenic pressures such as Non-Wood Forest Product i.e. firewood collection, medicinal plants collection, and cattle grazing, hunting and human encroachment are significant factors which are causing declined the herpetofauna species population and their distribution. Further, (Ward, 2012) also emphasized the impact of these factors on the conservation of herpetofauna. Gingee hills are an urge to protect habitat and flora/fauna by taking effective conservation measures. In this investigation, it is clear that a long-term study in this area is needed on the ecology and distribution of herpetofauna to learn the wealth of this virgin ecosystem and there are possibilities to recover/rediscover/occurrence of new species.

## ACKNOWLEDGMENT

PK and AK thanking to Tamil Nadu forest dept. for granting permission to carry out this project. We are great thanks to S.R. Ganesh for his immense support for this project. Finally, we are giving special thanks to Rom & Vimal for fieldwork assist.

## REFERENCES

- Aengals, R., Sathishkumar, V.M. and Palot, M.J. 2011. Updated Checklist of Indian Reptiles http:// zsi.gov.in/checklist/checklist%20of%20Indian% 20Reptiles.pdf
- Arulappan, M., Britto, S.J., Ruckmani, K. andMohankumar, R. 2015. An Ethnobotanical Study of Medicinal Plants used by Ethnic People in Gingee, Villupuram District, Tamil Nadu, India. American Journal of Ethnomedicine 2: 2.
- Botts, A.E., Erasmus, B.F.N., and Alexandar, G.J. 2012. Small range size and narrow niche breadth predict range contractions in South African frogs. Global Ecology and Biogeography. DOI: 10.1111/geb.12027.
- Bhargavi, S., Ganesh, S.R. and Srinivasulu. C. 2013. New Regional Record and Notes on Historical Specimens of Gunther's Toad Duttaphrynushololius with Comments on Other Southeastern Indian Congeners. Journal of Threatened Taxa 5(13): 4784-4790.
- Colwell, R.K. 2006.EstimateS: Statistical Estimation of Species Richness and Shared Species from Samples. Version 8. Persistent URL <purl.oclc.org/ estimates>.
- Chettri, B. and Bhupathy, S. 2010. Three little-known reptile species from the Araku Valley, Eastern Ghats with notes on their distribution. Journal of Threatened Taxa. 2: 1109-13. Doi1109-1113. 10.11609/JoTT.02329.

- Chandramouli, S.R., Ganesh, S.R. and Baskaran, N. 2011. On Recent Sightings of A Little-known South Indian Toad, *Duttaphrynus hololius* (Gunther, 1876) with Notes on its Morphological Characterization and Ecology. Herpetology Notes 4: 271-274.
- Carpio, A.J., Cabrera. M. and Tortosa. F.S. 2015. Evolution of Methods for Estimating Species Richness and Abundance of Reptiles in Olive Groves. Herpetological Conservation and Biology 10: 54-63.
- Dinesh, K.P., Radhakrishnan, C., Gururaja, K.V.,Deuti, K. and Bhatta, G. 2013. A Checklist Amphibians of India with IUCN Red list Status http:// indiabiodiversity.org/biodiv/content/documents/ document-8e24da1a-e893-4400-9d35b2f80d1231d5/381.
- Dinesh, K.P., Radhakrishnan, C. and Kulkarni, U.N. 2015. Checklist Amphibians of India.http:// mhadeiresearchcenter.org/resources.
- Deuti, K., Sethy, P.G.S. and Ray, S. 2014. Amphibians of Eastern Ghats. Rec. Zool. Surv. India: 114(1): 119-144.
- Das I. 2002. A Photographic Guide to the Snakes and Other Reptiles of India, New Holland Publishers (U.K.) Ltd., London.
- Daniel, J.C. 2002. The Book of Indian Reptiles and Amphibians. Bombay Natural History Society, Oxford University Press,pp.238.
- Ganesh, S.R., Kalamani, A., Nath, A. and BrawinKumar, R. 2013. First Observations on the Larval Characteristics of Gunther Toad *Duttaphrynus hololi*us (GÜNTHER, 1876). Herpetotropicos9:5-8.
- Ganesh, S.R. and Arumugam, M. 2015.Status and Conservation of Montane herpetofauna of Southern-Eastern Ghats, India. Zoo's Print: 18-22.
- Ganesh, S.R. and Arumugam, M. 2016. Species Richness of Montane Herpetofauna of Southern Eastern Ghats, India: A Historical Resume and Descriptive Checklist. Russian Journal of Herpetology 23 (1): 7-24.
- Gururaja, K.V. 2011. A Pocket Guide to the Frogs and Toads of Western Ghats. Gubbi Labs, Bangalore, India.
- Guptha, B., Rao, P.V.C., Pradsad, N.V.S., Maddala, S.R.S.C.S., Babu, P.M. and Reddy, D.S. 2012. Status of Herpetofauna in Seshachalam Biosphere Reserve, Eastern Ghats Andhra Pradesh, India. World Journal of Zoology 7(2): 131-134.
- Guptha, B., Rao, P.V.C., Pradsad, N.V.S. and Babu, P.M. 2012.New Locality Record of Brown Vine Snake *Ahaetulla pulverulenta* in Seshachalam Biosphere Reserve, Eastern Ghats, Andhra Pradesh, India. Universal Journal of Environmental Research and Technology 2(5): 456-457.
- Guptha, B., Prasad, N.V.S., Maddock, S.T. and Deepak, V. 2015. First record of *Chrysopela taprobanica* Smith, 1943 (Squamata: Colubridae) from India. Checklist 11(1): 1523.
- Heyer, W.R. and Jacobs, J.F. 1994. Measuring and Monitoring Biological Diversity: Standard Methods for Amphibians. Smithsonian Institution Press.153-155.

- Hammer, Ø. 2017. Paleontological Statistics. Natural History Museum, University of Oslo [ohammer (at) nhm.uio.no]. http://folk.uio.no/ohammer/ past.
- Jena, S.C., Palita, S.K.and Mohapatra, M.K. 2013. Anurans of Bhitarkanika Mangroves, Odisha, East coast of India. Checklist 9(1): 400-404.
- Kalaimani, A. 2011. Birds of Gingee range, Villupuram district, Tamil Nadu, South India. Newsletter for Bird Watchers 51: 2.
- Kalaimani, A., Nath, A. and Kumar, R.B. 2012. A Note on Records of Rare and Endemic *Duttaphrynus hololius* (Gunther, 1876) fromTamil Nadu, Eastern Ghats, India.Frog Leg (18):30.
- Javed, S.M.M., Srinivasalu, C., Rao, K.L., Raseswari, T. and Tampal, F. 2010. A Divergent Population of *Hemidactylus frenatus* from the Northern Eastern Ghats, India. Journal of Threaten Taxa 2(10): 1205-1213.
- Javed, S.M.M., Mirza, Z.A., Srinivasalu, C.,Moorthy, B.H.C.K and Tampal, F. 2011. A Divergent Population of *Hemidactylus maculates maculatus* from the Northern Eastern Ghats, India, Russian Journal of Herpetology 18(1): 7-16.
- Murthy, T. S. N. 1968. Notes on collection of amphibians from Nagarjun Valley (Andhra) with one new record. Journal of the University of Poona 34:63–71.
- Murthy, T. S. N. and T. Venkateswarlu. 1980. Record of the rock-lizard, *Psammophilus blanfordanus* (Stoliczka, 1871) (Sauria: Agamidae) in Araku Valley, Eastern Ghats (Andhra Pradesh), India. Journal of the Bombay Natural History Society 76(3):524.
- Murthy T. S. N. and Aengals R. 2008. "Checklist of the reptiles of the Eastern Ghats, India," Cobra 2(1): 7-12.
- Minitab 17 Statistical Software (2010): [Computer software]. State College, PA: Minitab, Inc. (www.minitab.com)
- Mahony, S. 2009. A new species of gecko of the genus *Hemidactylus* (Reptilia: Gekkonidae) from Andhra Pradesh, India. Russian Journal of Herpetology 16: 27-34.
- Mohapatra, P., Choudhary, P.W.J. and Dutta, S.K. 2010. Mahendragiri: The Herpetofauna Refuge in Eastern Ghats. Orissa Environmental Society. 145 -171.
- Nath, N., Sutradhar, S., Kalai Mani, A., Vijyan, V., Kumar, K., Narayana, B.L., Naresh, B., Baburao, G., Dharwadkar, S., Krishnan, G., Vinoth, B., Maniraj, R., Reddy, D.M., Mallaiah, D.A. and Swamy, K. 2012. Herpetofaunal assemblage with special emphasis on community structure and spatiality in amphibians of Cauvery delta region, Tamil Nadu. Asian Journal of Conservation Biology 1(2): 78-85.
- Nath, A.andKalaimani, A. 2013.The Indian Golden Gecko, *Calodactylodes aureus* (Beddome, 1870) in Tamil Nadu, India. *TAPROBANICA* 5(1):81-84.

- Neal, S. 2007.An assessment of the Herpetofaunal biological diversity of the Hydrological Reserve on Isla Del Rey, Las Perlas Archipelago, Panama. M.sc Dissertation, Thesis, UCL (University College London).pp.115.
- Pianka, 1973. The Structure of Lizard Communities. Annual Review of Ecology and Systematics, Vol. 4:53-74.
- Pielou, E.C.1975. Ecological diversity. Wiley- Inter science New York.
- Rao, K.T., Ghate, H.V., Sudhakar, M., Javed, S.M.M. and Krishna S.R. 2005. Herpetofauna of Nallamalai hills with Eleven New Records from the Region Including Ten New Records for Andhra Pradesh. Zoo's Print. 20(1): 1737-1740.
- Rao, K.T.,MaqsoodJaved, S.M. and Srinivasalu, C. 2010. First report of Eutropisinnotata from Nallamalai Hills, Andhra Pradesh, India. Journal of Threaten Taxa 2(1): 666-669.
- Reddy, Y.A., Sadasivaiah, B., Indira, P. and Pullaiah, T. 2013. Herpetofauna of Thummalapalle uranium mining area, Andhra Pradesh, India. International Journal of Biodiversity and Conservation 5(8): 515-522.
- Rout, S., Baruah, B., Mishra, N.andPanda, T. 2015. Diversity of Herpetofaunal Community in Kuldika Wildlife Sanctuary, Odisha, India. Current Life Sciences 2 (1): 9-14.
- Smith, M. A. 1935. Fauna of British India including Ceylon and Burma. Vol. II Sauria. – Taylor & Francis, London, 440.
- Smith, M. A. 1943. The fauna of British India, Ceylon and Burma, including the whole of the Indo–Chinese region. Vol. III. Serpentes. Taylor and Francis, London. Xii+583.
- Subba Rao, M. V. andRao, B. N. 1998. Diet of the limbless skink, Barkudiainsularis Annandale, 1917 (Sauria: Scincidae). Hamadryad 22(2):120.
- Subramanian, K.A., Dinesh, K.P. and Radhakrishnan, C. 2013. Atlas of Endemic Amphibians of the Western Ghats. Zoological Survey of India, Kolkata.
- Smart, U., Smith, E.N., Murthy, B.H.C.K.and Mohandy, A. 2014. Report of Nagarjunasagar Racer *Coluber bholanathi* Sharma, 1976 (Squamata: Serpents: Colubridae) From the Gingee Hills, Tamil Nadu, India. Journal of Threatened Taxa 6(4): 5671– 5674.
- Srinivasulu, C.B., Srinivasulu C.A. and Nageswara Rao. 2005. Present status of *Eutropis nagarjuni* (Sharma, 1969) (Reptilia: Scincidae) – an endemic skink from Andhra Pradesh, India. Zoos' Print 20 (5):1865–66.
- Srinivasulu, C., Srinivasulu, B.and Nageswara Rao, C. A. 2006. Amphibia of Nagarjunasagar Srisailam Tiger Reserve, Andhra Pradesh. Records of the Zoological Survey of India, Occasional Paper245 (1): 57.
- Srinivasulu, C. and Das, I. 2008. The Herpetofauna of Nallmala Hills, Eastern Ghats, India: An Annotated Checklist, with Remarks on Nomenclature, Taxonomy, Habitat use, Adaptive types and Biogeography..*Asian Herpetological Research* 11: 110-131.

- Srinivasulu, C., Venkateshwarlu, D. and Seetharamaraju, M. 2009.Rediscovery of the Banded Krait Bungarus fasciatus (Schneider, 1801) (Serpentes: Elapidae) from Warangal District, Andhra Pradesh, India. Journal of Threatened Taxa 1(6): 353 -354.
- Srinivasalu, B., Ganesh, S.R. and Srinivasalu, C. 2013. New regional record and notes on historical specimens of Gunther Toad *Duttaphrynus hololius* with comments on other southeastern Indian congeners. Journal of Threaten Taxa 5(13): 4784-90. http://dx.doi.org/10.11609/JoTT.o3621.
- Srinivasalu, C., Kumar, G.C. and Srinivasalu, B. 2014. New site records and updated distribution of Treutler's gecko from peninsular India. Herpetology Notes, 7: 679-682.
- Seetharamaraju, M., Sreekar, R., Srinivasulu, C.,Srinivasulu, B., Harpreet Kaur and Venkateshwarlu, P. 2009.Rediscovery of Vosmer's Writhing Skink Lygosoma vosmaerii (Gray, 1839) (Reptilia:Scincidae) with a note on its taxonomy. Journal of Threaten Taxa 1(12): 624-626.

- Seetharamaraju, M., Srinivasalu, C. and Srivasalu, B. 2011. New records of *Oligodon taeniolatus* from Andhra Pradesh, India. Herpetology Notes4: 421-423.
- Shannon, C. E. and Weaver, W. 1949. The mathematical theory of communication, University of I Illinois press, Urbana.
- Venugopal, P.D. 2010. An updated and annotated list of Indian lizards based on a review of distribution records and checklists of Indian reptiles. Journal of Threaten Taxa 2(3): 725-738.
- Whitaker, R. and Captain, A. 2004.Snakes of India, the Field Guide. Draco Books, Chennai, pp.481.
- Walmiki, N., Karangkutkar, S., Yengal, B., Kayande, M.,Wagh, V., Pillai, R.and Dalvi, S. 2012. Herpetofauna of Bassein Fort and Surrounding Region, Thane, Maharashtra, India. Dama International Journal 1(3): 319–5037.
- Ward, A.M. 2012. Composition Distribution and Conservation of Herpetofauna of Santa Barbara Mountain, Honduras. M.sc Dissertation. The University of Montana.pp.37

S.No	ORDER	SPECIES/FAMILY	COMMON NAME	IUCN STA- TUS
		Bufonidae		
1	-	Duttaphrynus melanostictus	Black-Spectacled Toad	LC
	-	Dicroglossidae	*	
2	-	Euphlyctis cf. cyanophlyctis	Common Skittering Frog	LC
3	-	Euphlyctis hexadactylus	Indian Pond Frog	LC
4		Fejervarya cf. limnocharis	Indian Cricket Frog	LC
5	Amphibia	Hoplobatrachus crassus	Jerdon's Bullfrog	LC
6	<b>F</b>	Hoplobatrachus tigerinus	Indian Bullfrog	LC
7	-	Sphaerotheca breviceps	Indian Burrowing Frog	LC
8	-	Sphaerotheca rolandae	Roland's Burrowing Frog	LC
		Microhylidae	6 6	
9	-	Uperodon taprobanica	Sri Lankan Painted Frog	LC
10	-	Microhyla ornata	Ant Frog	LC
11	-	Microhyla rubra	Red narrow-mouthed frog	LC
12	-	Uperodon variegata	Eluru Dot Frog	LC
13	-	Uperodon systoma	Marbled Balloon Frog	LC
14	-	<i>Uperodon</i> sp.	0	
	<del>.</del>	Rhacophoridae		
15	-	Polypedates maculatus	Common Tree Frog	LC
		Geckonidae	C	
16	<del>.</del>	Calodactylodes aureas	Golden Gecko	NA
17	<del>.</del>	Cnemaspis cf. otai	Vellore day Gecko	Vul
18	-	Cnemaspis sp.	Dwarf Gecko	-
19	-	Hemidactylus frenatus	Common House Gecko	LC
20	-	Hemidactylus graniticolos	Common Rock Gecko	NA
21	Squamata	Hemidactylus leschenaultii	Bark Gecko	NA
22	Squamata	Hemidactylus trietrus	Termite hill Gecko	NA
23	-	Hemidactylus cf. brooki	Brook's Gecko	NA
24	-	Hemidactylus sp.	-	-
	-	Scinicidae		
25	-	Eutropis beddomii	Beddome's Skink	NA
26		Eutropis carinata	Keeled Indian Mabuya	LC
27	-	Eutropis macularia	Bronze Grass Skink	NA
28	-	Lygosoma punctatus	Snake Skink	NA
29	-	Eutropis sp.	-	_
	-	Lacertian		
30		Ophisops leschenaultii	Leschenault's Snake-Eye Skink	NA
	-	Agamidae		
31	_	Calotes calotes	Green lizard	NA
32	_	Calotes cf. versicolor	Oriental Garden lizard	NA
33	_	Psammophilus cf. dorsalis	South Indian Rock Agama	LC
34		Sitana ponticeriana	Fan Throated lizard	LC
	-	Varanidae		
35	-	Varanus bengalensis	Common Indian Monitor	LC
	-	Typhlophidae		
		Indotyphlops cf. braminus	Brahminy Wormsnake	NA

## Appendix I: Checklist of herpetofauna from Gingee Hills, Eastern Ghats, Southern India

	Colubridae		
37	Ahaetulla nasuta	Green Vine Snake	NA
38	Amphiesma stolatum	Striped Keelback	NA
39	Atretium schistosum	Olive Keelback Water Snake	LC
40	Coelognathus helena helena	Common Trinket Snake	NA
41	Dendrelaphis tristis	Common Bronze Back Tree Snake	NA
42	Dryocalamus nympha	Bridal Snake	NA
43	Macropisthodon plumbicolor	Green Keelback	NA
44	Oligodon arnensis	Common Kukri Snake	NA
45	Oligodon taeniolatus	Russel's Kukri Snake	NA
46	Ptyas mucosa	Indian Rat Snake	NA
47	Xenochrophis piscator	Checkered Keelback	NA
48	Lycodon aulicus	Common Wolf Snake	NA
	Pythonidae		
49	Python m. molurus	Indian Rock Python	LC
	Boidae		
50	Eryx johnii	Red Sand Boa	NA
51	Eryx conicus	Common Sand Boa	NA
	Elaphidae		
52	Bungarus caeruleus	Common Krait	NA
53	Naja naja	Indian Spectacled Cobra	NA
	Viperidae		
54	Trimeresurus gramineus	Bamboo Pit Viper	LC
55	Daboia russelii	Russell's Viper	LC
56	Echis carinata	Saw Scale Viper	NA



**Figure 5.** Roadkill. A. Oligodon arnesis, B. Macropisthodon plumbicolor, C. Atretium schistosum, D. Eryx conicus, E. Amphiesma stolatum, F. Bungarus caeruleus, G. Coelognathus helena helena, H. Echis carinata, I. Python m. morulus.

0.31	and				Micr	ohabit	ats		
S.No	SPECIES	BG	BU	GR	Leaf	Po	SH	ROC	Tree
	Bufonidae								
1	Duttaphrynus melanostictus								
	Dicroglossidae								
2	Euphlyctis cf. cyanophlyctis								
3	Euphlyctis hexadactylus								
4	Fejervarya cf. limnocharis								
5	Hoplobatrachus crassus								
6	Hoplobatrachus tigerinus								
7	Sphaerotheca breviceps								
8	Sphaerotheca rolandae								
	Microhylidae								
9	Uperodon taprobanica								
10	Microhyla ornate								
11	Microhyla rubra								
12	Uperodon variegata								
13	Uperodon systoma								
14	Uperodon sp.								
	Rhacophoridae								
15	Polypedates cf. maculatus								
	Geckonidae								
16	Calodactylodes aureas								
17	Cnemaspis cf. otai								
18	Cnemaspis sp.								
19	Hemidactylus frenatus								
20	Hemidactylus graniticolos								
21	Hemidactylus leschenaultii								
22	Hemidactylus trietrus								
23	Hemidactylus cf. brooki		$\checkmark$						
24	Hemidactylus sp.								
	Scinicidae								
25	Eutropis beddomii								
26	Eutropis carinata								
27	Eutropis macularia								
28	Lygosoma punctatus								
29	<i>Eutropis</i> sp.								

## Appendix II: Micro-habitat utilized by amphibians and reptiles

	Lacertian								
30	Ophisops leschenaultii								
	Agamidae								
31	Calotes calotes								
32	Calotes cf. versicolor								
33	Psammophilus cf. dorsalis							$\checkmark$	
34	Sitana ponticeriana								
	Varanidae								
35	Varanus bengalensis	$\checkmark$							
	Typhlophidae								
36	Indotyphlops cf. braminus								
	Colubridae								
37	Ahaetulla nasuta								
38	Amphiesma stolatum			$\checkmark$					
39	Atretium schistosum								
40	Coelognathus h. helena								
41	Dendrelaphis tristis								
42	Dryocalamus nympha								
43	Macropisthodon plumbicolor								
44	Oligodon arsensis								
45	Oligodon taeniolatus								
46	Ptyas mucosa								
47	Xenochrophis piscator								
48	Lycodon aulicus								
	Pythonidae								
49	Python m. molurus								
	Boidae								
50	Eryx johnii								
51	Eryx conicus							$\checkmark$	
	Elaphidae								
52	Bungarus caeruleus	$\checkmark$							
53	Naja naja								
	Viperidae								
54	Trimeresurus gramineus								
55	Daboia russelii								
56	Echis carinata								
	Total species	30	11	20	15	13	8	13	9

<sup>a</sup>BG- Bare ground, BUI- Building, GR- Grass, Leaf- Leaf litter, Po- Pool, SH- Shrubs, Roc- Rocky boulders.